# THE RELATIVE AGE EFFECT IN JUNIOR FEMALE BASKETBALL PLAYERS

## POPESCU Silvia<sup>1,\*</sup>, ILIN Corina<sup>2,\*</sup>, GRĂDINARU Csilla<sup>3,\*</sup>

Received 2022 October 10; Revised 2022 November 23; Accepted 2022 December 07; Available online 2023 March 10; Available print 2023 March 30.

©2022 Studia UBB Educatio Artis Gymnasticae. Published by Babeş-Bolyai University.



This work is licensed under a Creative Commons Attribution-NonCommercial-NoDerivatives 4.0 International License

**ABSTRACT.** Introduction: Sports activity interferes with physiological growth, adaptability accelerating and perfecting structural, functional and mental differentiation. The performance model is dependent on the total capacity of the players, on the psycho-social system resulting from the perfection of the executive functions, of the morphological, physiological, informational and decisional subsystems. **Objective:** The objectives underlying this work are the discovery and determination of the relative age effect (RAE) that leaves its mark on the system of failure or success in the lives of athletes, basketball players. By following the birth months of the athletes of a certain year, we try to prove that there is a close connection between the age advance in the life of certain athletes and their career success. The premise of the study is to analyze the impact of the RAE effect in the U16, U18 and U20 categories of the Romanian junior women's basketball teams. **Material and method:** In order to demonstrate a connection within this subject, the method used was the structuring of sportswomen in several age categories and the analysis of their results. Results: According to the conducted study, the existence of the relative age effect among the selected ones is found, but not in the way that those born in the first months of the year would have a substantial advantage. **Conclusions:** The results confirm the fact that there is a possibility for the younger ones to evolve with efficiency similar to their older colleagues.

Keywords: relative age effect, women's basketball, performance, success.

<sup>&</sup>lt;sup>1</sup> Faculty of Physical Education and Sports, West University of Timişoara, Romania

<sup>&</sup>lt;sup>2</sup> Department of Psychology, West University of Timișoara, Romania

<sup>&</sup>lt;sup>3</sup> Faculty of Physical Education and Sports, West University of Timisoara, Romania

Corresponding authors: silvia.popescu@e-uvt.ro; corina.ilin@e-uvt.ro; csilla.gradinaru@e-uvt.ro

## Introduction

The relative age effect (RAE), also known as the date of birth effect, is used to describe a bias which may be found in the upper echelons of youth sports or sports clubs. The relative age effect is defined as the distant age difference between two children who were born in the same year, where the one born earlier benefits from an advance in physical and mental development and growth. (Delorme, 2009)

Thus, when speaking about their selection, those who are first focused on are the ones born in the early months of the year. Team members are selected based on their chronological age, and this can often influence success in sports career.

The relative age effect is relevant for professional sports where the "best of the best" are chosen, so knowing some specific selection methods can represent a long-term advantage. Understanding the impact of the relative age effect on individual and collective performance in a team sport is important not only for the sports club that gains added value, but also for each athlete and coach who become successful and achieves professional development. The relative advantage that some individuals have due to their date of birth can be wasted if not properly capitalized on in specific contexts through preparation and dedication.

## **Objective**

This exploratory study aims to analyze the impact of the RAE effect in the U16, U18 and U20 age categories of the Romanian women's national basketball teams.

The study intends to find out whether female athletes from the national teams were selected due to the relative age effect and to what extent it influences their performance.

## Material and method

The study analyzes the relative age effect in sports and its connection to performance for 36 participants from the Romanian women's national basketball teams, who participated in the European Basketball Championship 2022. The athletes are divided as follows:

➤ for U16 - 12 players are part of the U16 group and are 16 years old, (most of them) being born in 2006, with 2 exceptions (born in 2007 and turning 15, but who are eligible for the category they belong to);

- ➤ for U18 12 players are part of the U18 group, most of them being born in 2005, with the chronological age of 17 years and three exceptions who are born in 2004 and currently are 18 years old, thus falling into this category;
- *▶ for U20* 12 players, most of them being born in 2002, who are 20 years old, except for two athletes who are born in 2003 and are 19 years old.

## Data collection

For data collection, we accessed the website of FIBA basketball federation https://www.fiba.basketball/, and then we selected the team categories, U16, U18 and U20, female athletes. We took the identification data of the female athletes, their months of birth, but also statistical elements about their performance in the game (such as the efficiency and minutes of playing time, but also how many games they played in that championship. From the website of the basketball federation, we also collected data on the points scored and rebounds from under the basket).

We structured the public information about the players related to their competition groups, and divided them into 4 quarters, hereafter referred to as Quintets or Q, by months of birth. Even if there are some exceptions among the female athletes and not all of them are born in the same calendar year, those representing age exceptions are eligible for being part of that group and may even have overcome certain barriers to get there. Thus, since there are 12 months, divided into 4 quarters, each Q includes 3 months. So we have Q1 for the months of January, February, March, Q2 for the months of April, May, June, Q3, which includes July, August and September, and Q4 with the remaining months, October, November and December. The variables that will be taken into consideration for carrying out this study are:

- ✓ *dependent variables* performance during the game (operationalized by: efficiency, minutes of playing time, points scored and rebounds from under the basket);
  - ✓ *the independent variable* month of birth.

## Statistical analysis

The obtained results were centralized in tables and interpreted statistically with Microsoft Excel program.

## **Results**

The charts created for each team table include the top 3 athletes ranked for the dependent variables mentioned above (efficiency, points and rebounds).

## POPESCU SILVIA, ILIN CORINA, GRĂDINARU CSILLA

The minutes of playing time were excluded from the analysis, because they are influenced by the coach's game strategy. The following tables present the centralized data, as follows:

**Table 1.** The Romanian national basketball team Under 16

| No. Athlete |        | Club                       | Date<br>of birth | Month     | Height | Minutes | Games | Efficienc | y  |
|-------------|--------|----------------------------|------------------|-----------|--------|---------|-------|-----------|----|
| 1           | S 1A   | ACS Dan Dacia              | 06.02.2007       | February  | 168    | 17.9    | 7     | 4.6       |    |
| 2           | S 2A   | CSM Ploiesti               | 08.02.2006       | February  | 184    | 18.6    | 7     | 6.6       |    |
| 3           | S 3A   | ACS Dan Dacian             | 16.02.2006       | February  | 177    | 7.5     | 6     | -0.3      |    |
| 4           | S 4A   | ACS Sepsi-SIC              | 19.02.2006       | February  | 185    | 24.1    | 7     | 6.6       | Q1 |
| 5           | S 5A   | ACS Dan Dacian             | 01.03.2006       | March     | 187    | 4.3     | 5     | -0.4      |    |
| 6           | S 6 A  | CSM Ploiesti               | 31.03.2006       | March     | 184    | 8.8     | 7     | 4.1       |    |
| 7           | S 7A   | ACS Dan Dacian             | 03.08.2006       | August    | 180    | 34.5    | 7     | 11.3      | Q3 |
| 8           | S 8A   | ACS Dan Dacian             | 28.08.2006       | August    | 174    | 15.5    | 7     | 3.9       |    |
| 9           | S 9A   | ACS Champions<br>Bucuresti | 07.09.2006       | September | 180    | 26.1    | 7     | 11.4      |    |
| 10          | S 10 A | CSM Ploiesti               | 07.09.2007       | September | 175    | 16.7    | 7     | 1.3       |    |
| 11          | S 11A  | ACS Dan Dacian             | 21.08.2006       | September | 166    | 31.1    | 7     | 4.1       |    |
| 12          | S 12A  | ASBC Valbon Arad           | 13.11.2006       | September | 192    | 2.7     | 2     | 0.5       | Q4 |

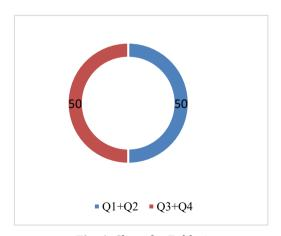


Fig. 1. Chart for Table 1

In this team category, we noticed that the relative age effect was highly visible, which is reflected in the composition of the team. 50% of the entire team is born in Q1, meaning they proved to have very good playing skills, which led to them being part of the national team.

**Table 2.** The Romanian national basketball team Under 18

| No. | Athlete | Club                        | Date       | Month     | Height | Minutes | Games | Efficienc | у  |
|-----|---------|-----------------------------|------------|-----------|--------|---------|-------|-----------|----|
|     |         |                             | of birth   |           |        |         |       |           |    |
| 1   | S 1B    | CSS Bucuresti               | 13.01.2004 | January   | 180    | 22.8    | 4     | -2        |    |
| 2   | S 2B    | CSTBv Olimpia<br>CSU Brasov | 01.01.2005 | January   | 168    | 4.5     | 7     | -0.1      | Q1 |
| 3   | S 3B    | LPS Satu Mare               | 18.01.2005 | January   | 191    | 15.3    | 7     | 5         |    |
| 4   | S 4B    | CSS Alexandria              | 17.02.2005 | February  | 175    | 27.9    | 7     | 3.7       |    |
| 5   | S 5B    | Cs Olimpia<br>Bucuresti     | 17.05.2005 | May       | 171    | 32.1    | 7     | 4.7       | Q2 |
| 6   | S 6B    | ACS KSE Tg<br>Secuiesc      | 11.07.2005 | July      | 178    | 26.4    | 7     | 10.7      |    |
| 7   | S 7B    | CSS 4 Bucuresti             | 26.09.2005 | September | 173    | 5       | 7     | 0.3       | Q3 |
| 8   | S 8B    | LT Nagy Mozes               | 26.10.2005 | October   | 162    | 12.4    | 7     | 2.1       |    |
| 9   | S 9B    | C.S Agronomia<br>Bucuresti  | 02.11.2005 | November  | 169    | 23.3    | 7     | 10.9      |    |
| 10  | S 10B   | CSS Bega<br>Timisoara       | 18.12.2005 | December  | 187    | 3.9     | 3     | 0.7       | Q4 |
| 11  | S 11B   | CS Crisul Oradea            | 31.12.2004 | December  | 168    | 5.3     | 7     | -0.1      |    |
| 12  | S 12B   | CSTBv Olimpia<br>CSU Brasov | 25.12.2004 | December  | 170    | 22.1    | 7     | 7.9       |    |

In Table 2, we notice that for the U18 team there is a slight change in the age effect situation, namely we no longer have a large share of athletes in Q1, but, as this is a larger age category, other aspects apply.

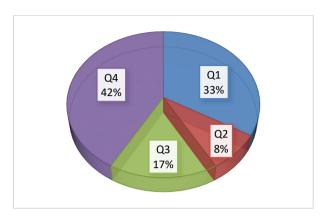


Fig. 2. Chart for table 2 (Q1-January, February, March; Q2-April, May, June; Q3-July, August, September; Q4-October, November, December)

**Table 3**. The Romanian national basketball team Under 20

| No | Athlete | Club                         | Date<br>of birth | Month    | Height | Minutes | Games | Efficienc | y  |
|----|---------|------------------------------|------------------|----------|--------|---------|-------|-----------|----|
| 1  | S 1C    | ADC Parque<br>del Sureste    | 28.01.2002       | January  | 185    | 10.4    | 7     | 3.1       |    |
| 2  | S 2C    | BC Sirius<br>Târgu Mures     | 28.02.2002       | February | 174    | 15.1    | 6     | 7.3       | Q1 |
| 3  | S 3C    | CSM Târgoviste               | 09.02.2002       | February | 174    | 4.2     | 7     | 0         |    |
| 4  | S 4C    | Satu Mare                    | 01.03.2003       | March    | 170    | 30      | 6     | 8.8       |    |
| 5  | S 5C    | Academia CSU<br>Simona Halep | 11.04.2002       | April    | 176    | 27.7    | 7     | 9.4       |    |
| 6  | S 6C    | CSS Alexandria               | 18.05.2002       | May      | 182    | 3.9     | 7     | 1.1       | Q2 |
| 7  | S 7C    | CSU ROOKIES Oradea           | 15.06.2002       | June     | 172    | 6.7     | 5     | 0.2       |    |
| 8  | S 8C    | ACS Sepsi-SIC                | 11.07.2002       | July     | 187    | 22.1    | 7     | 8.7       | Q3 |
| 9  | S 9C    | CSS Alexandria               | 22.07.2002       | July     | 165    | 31.4    | 7     | 8.6       |    |
| 10 | S 10C   | CSS Alexandria               | 31.10.2002       | October  | 160    | 18.2    | 7     | 2.3       |    |
| 11 | S 11C   | Wright State<br>USA?         | 26.11.2003       | November | 182    | 20.4    | 7     | 9.4       | Q4 |
| 12 | S 12C   | CSS Alexandria               | 08.12.2002       | December | 180    | 18.3    | 7     | 2.3       |    |

If we take a look at the table and at its related chart, we notice that the share of female athletes who are part of Q3 and Q4 is higher than that of female athletes born in Q1 and Q2.

In Table 3, we notice that the relative age effect occurred in relation to the selection of female athletes. The predominant female athletes in this team category are the ones born in Q1 and Q2, leaving little space available for those born in Q3 and Q4.

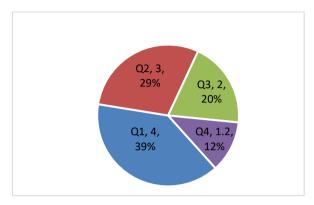


Fig. 3. Chart for Table 3 (Q1-January, February, March; Q2-April, May, June; Q3-July, August, September; Q4-October, November, December)

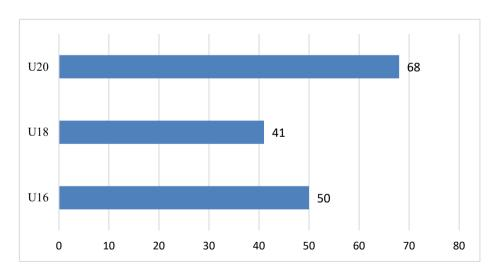


Fig. 4. Comparison between the U16, U18 and U20 teams

As we can easily observe, team U20 is the only one of the three where we have a marked relative age effect applied in the selection process of the female players. The percentage is 68% for female athletes who are part of Q1 and Q2, and 32% for the female athletes who are part of Q3 and Q4.

Chart 4 represents a comparison between the U16, U18 and U20 teams, whose purpose is to find out which of them has the largest share of female athletes born in Q1 and Q2 compared to Q3 and Q4, thus proving the presence of the relative age effect.

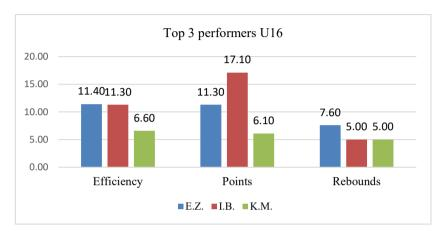


Fig 5. Top 3 performers U16

We should point out that in this category, although the relative age effect is present, the first two players in terms of efficiency, scored points and rebounds are part of Q3.

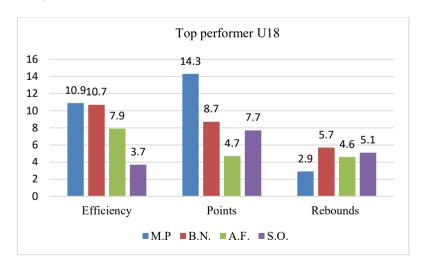


Fig. 6. Top performer U18 for table 2

The fictitious example we give for this situation is the European basketball championship 2022, for which, in order to participate in the U18 team, you must be born at least in 2004 and in 2005, at the most. In this national team, not only do we not have the relative age effect, but we see a completely opposite effect, where the best turned out to be those born later.

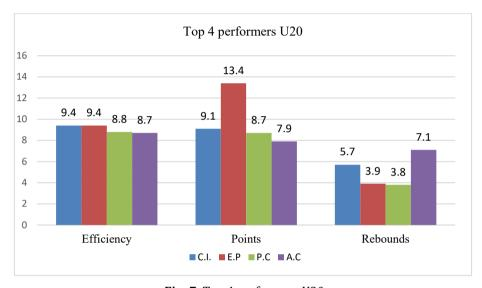


Fig. 7. Top 4 performers U20

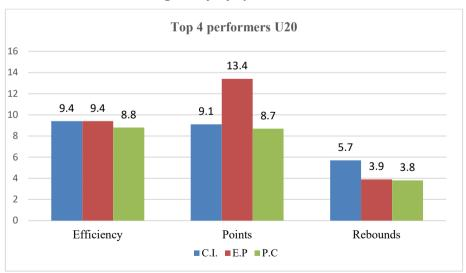


Fig. 8. Top 4 performers U20

In this structure, we gave two small forwards in the same age category, namely C. I. and P. C. We can say both athletes are very talented and their results speak for themselves, but the ratio here is a little bit more complex. Both C.I. and P.C. are born in the same year, but both are also one year younger than the other team members.

## Discussion

The relative age effect (RAE) is constantly mentioned in the literature, including as regards basketball. For example, the purpose of the study carried out by Kelly, A. L., 2021 is to follow the path taken by the members of regional youth basketball teams in England, from the U16, U18 and U20 categories, to the senior national teams. The result was that the number of players allocated to the mentioned teams was almost double for those born in Q1 and Q2 compared to those born in Q3 and Q4.

Riaza and Calvo (2020) pointed out in their study the presence of the RAE in the U14-U18 age categories, where, out of 7502 measurements a 44% presence of the relative age effect was found, a percentage that decreases with the age of the subjects.

#### Conclusions

The results largely show the presence of the relative age effect, i.e. 50% in the U16 category, and 68% in the U20 category. The only group in which the RAE is found in a different form is the U18, where the younger ones, more numerous, ended up playing alongside older colleagues.

In the U18 category, the RAE is interpreted differently; thus, 75% of all team members are a year younger, yet their performance was better. Each team we have analyzed included some exceptions. Female athletes who meet the minimum age, but handle the requirements performing better than their colleagues.

It is true that those in Q1 are more likely to be better than those in Q4, but this depends on the 3 effects that were extensively explained in the first part of this paper. These are the Matthew Effect, the 10,000-hour rule, and, only at the end, the relative age effect. However, there will always be exceptions that deviate from the rule.

## REFERENCES

- Barnsley, R. H., Thompson, A. H., & Barnsley, P. E. (1985). Hockey success and birthday: The relative age effect. *Can Assoc Health Phys Educ Recreation J*; 51: 23-8.
- Delorme, N., & Raspaud, M. (2009). The relative age effect in young French basketball players: a study on the whole population. *Scandinavian journal of medicine & science in sports*, 19(2), 235-242.
- Fumarco, L., Gibbs, B. G., Jarvis, J. A., & Rossi, G. (2017). The relative age effect reversal among the National Hockey League elite. *PloS one*, *12*(8), e0182827.
- García, M. S., Aguilar, Ó. G., Romero, J. J. F., Lastra, D. F., & Oliveira, G. E. (2014). Relative age effect in lower categories of international basketball. *International review for the sociology of sport*, 49(5), 526-535.
- Kelly, A. L., Jiménez Sáiz, S. L., Lorenzo Calvo, A., de la Rubia, A., Jackson, D. T., Jeffreys, M. A., & Santos, S. D. L. D. (2021). Relative age effects in basketball: exploring the selection into and successful transition out of a National Talent Pathway. Sports, 9(7), 101.
- Perc, M. (2014). The Matthew effect in empirical data. *Journal of the Royal Society Interface*, 11(98), 20140378.
- De la Rubia, A., Lorenzo-Calvo, J., & Lorenzo, A. (2020). Does the relative age effect influence short-term performance and sport career in team sports? A qualitative systematic review. *Frontiers in Psychology*, *11*, 1947.
- De la Rubia Riaza, A., Lorenzo Calvo, J., Mon-López, D., & Lorenzo, A. (2020). Impact of the relative age effect on competition performance in basketball: A qualitative systematic review. *International Journal of Environmental Research and Public Health*, *17*(22), 8596.
- Stracciolini, A., Friedman, H. L., Casciano, R., Howell, D., Sugimoto, D., & Micheli, L. J. (2016). The relative age effect on youth sports injuries. *Medicine and science in sports and exercise*, 48(6), 1068-1074.
- Web source: https://en.wikipedia.org/wiki/Relative\_age\_effect.